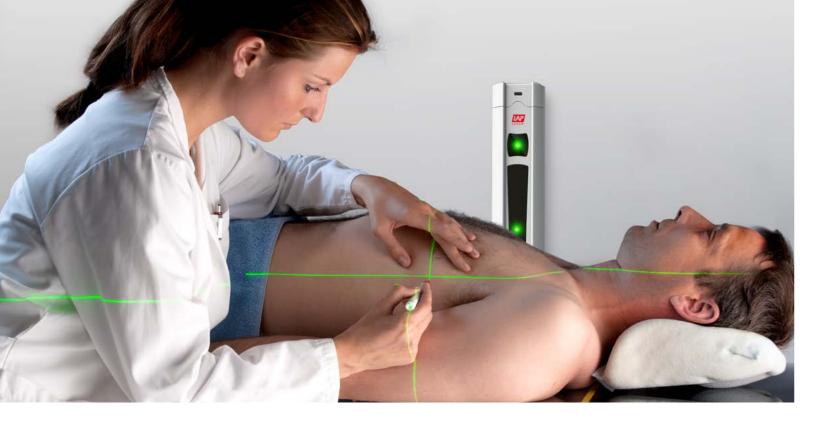
# MOVING LASER SYSTEMS IN RT

ESSENTIAL FOR PRECISE PATIENT ALIGNMENT



NEXT GENERATION





# CT / PET-CT IMAGING IN RADIATION THERAPY

THE SUCCESS OF RADIATION THERAPY IS CLOSELY RELATED TO THE ABILITY TO ACCURATELY DEFINE, PLAN AND DELIVER RADIATION TREATMENT TO THE TUMOR, WHILE LIMITING THE DOSE TO NORMAL TISSUE.

Increased accuracy results in improved tumor control rates and a reduction in treatment-related toxicities with improved quality of life for cancer patients. Advances in imaging technologies support improved treatment and the development of new techniques.

Computed tomography (CT) scans acquired in the treatment position before the start of radiation therapy remain the basic imaging modality for contouring tumor target volumes and defining doselimiting normal body structures known as "organs at risk". For precise dose calculation with a treatment planning system a CT scan is necessary. In the case of lung, esophageal cancer and head and neck cancer, it could be shown that the target volume can be better delineated by means of a PET image fusion with the planning CT.

The treatment isocenter location is identified based on target volumes and treatment area. Once the isocenter is determined or "marked", this coordinate is part of the treatment plan and can be used as a reference location in subsequent dose calculations.

For the patient marking, external laser systems are essential: A set of localization marks on the skin of the patient is necessary so that the patient can be accurately repositioned on the LINAC. Placement of localization marks can be carried out using different scenarios, taking into account the individual workflow of the clinics and the time requirements for different machines (CT versus LINAC). A welldesigned treatment preparation results in all these steps being seamlessly interrelated and the duration of the entire process being relatively short.

# LAP IS YOUR IDEAL PARTNER FOR YOUR EXTERNAL LASER SYSTEMS

## OUR MOVING LASER SYSTEMS ARE RECOMMENDED BY LEADING CT SCANNER VENDORS.

The characteristic features of LAP laser systems are sophisticated technology, quality and design for more than 30 years. This level of excellence has made us the global market leader for patient alignment in radiation therapy.

Precise patient marking, accurate planning and exact positioning are key factors for a successful treatment. Patient marking takes place during CT based virtual simulation and is required for reproducible treatment positioning on the LINAC.

# OUR SYSTEMS AT A GLANCE



**BASIC SOLUTION** 

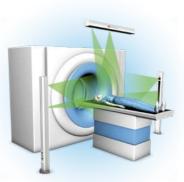
DORADOnova 1\*

1 movable laser line

for sagittal plane

Transverse and coronal plane adaption

require CT couch movement.



**GOLD STANDARD** 

DORADOnova 3\*

Transverse plane adaption requires CT couch movement

For further technical details please refer to the corresponding data sheets. \* Also available as DORADO 1 or DORADO 3: manually adjustable and red laser color only.

Our DORADO & DORADOnova laser systems together with the LAP laser control support this crucial and important marking process and conform to your department's workflow. e.g.:

 Marking on appropriate anatomical location Reference point marking Final isocenter marking Field marking

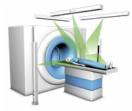
Offering various configurations and mounting options the DORADO & DORADOnova laser systems are perfectly suited to meet any and all room requirements.

THREE **PROJECTION COLORS:** RED, GREEN, BLUE

REMOTE CONTROLLED LASER ADJUSTMENT

> **SMART LASER** CONTROL CARINAnav

3 movable laser lines for sagittal and coronal plane



#### ADVANCED SYSTEM



5 movable laser lines for sagittal, coronal and transverse plane

No CT couch movement necessary.



# SAFETY FIRST **HIGH RELIABILITY & PERFECT** PERFORMANCE

All our moving laser systems together with the laser control are certified medical devices, which are developed and manufactured according to EN ISO13485 and are of course RoHS and REACH compliant.

All components used are standard-compliant and conform to the specifications for a medical device.

Regular training on the latest regulatory requirements and state-of-the-art technologies ensure that our developers and engineers are up to date. This in turn guarantees that you can safely use our products within their life cycle.

To ensure successful operation all laser systems will be submitted to a strict quality control before shipping.

Installation, final acceptance testing and commissioning will be done by LAP authorized service engineers only.

## ROOM PLANNING OUR PRE-INSTALLATION SERVICE

No radiation therapy facility set up is alike. LAP always integrates room planning into each CT / PET-CT project. With the same care with which we develop innovative products, we support you with a professional room planning service. We take your individual room situation into account and thus ensures the accuracy and safety of our moving laser systems at a much wider level.

# ... ACCURACY AND PRECISION IN PATIENT MARKING AND ALIGMENT

Modern treatment techniques require precision in every stage of the entire treatment chain, beginning with precise and reproducible patient positioning with the help of a dedicated external laser system.

Integrated in a superior housing our laser systems combine advanced optics, high precision mechanics and state-of-the-art electronics to ensure the highest level of stability and reliability. With the support of LAPs moving laser systems accurate and precise anatomical patient position is guaranteed. Laser system and CT scanner form a reliable unit.

#### BY THE WAY ...

The unique haptic and visual character convince in the welldesigned rooms and has been honored with the German Design Award in the category "Medical, Rehabilitation and Health Care".

## "THE CLEANLY AND PRECISELY DESIGNED LASER SYSTEM HAS A FASCINATING DESIGN **ORIENTATED TO FUNCTIONALITY** AND **GOOD OPERABILITY** THAT SIMULTANEOUSLY **EMBODIES PROGRESSIVE MEDICINE**"

STATEMENT OF THE GERMAN DESIGN AWARD JURY





# LAP'S FIRST CLASS LASER TECHNOLOGY ...

## ... IS ESSENTIAL TO SUPPORT PATIENT MARKING AND ALIGMENT IN YOUR TREATMENT CHAIN

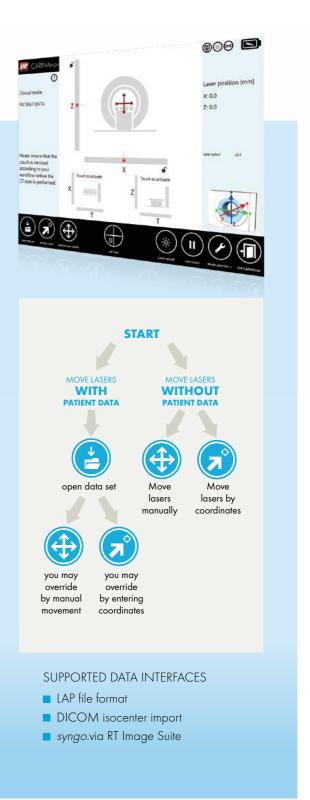


OPTIONAL: MR SCAN & IMAGE FUSION For contouring the target volume and identifying organs at risk

### TREATMENT PLANNING

For precise and successful patient irradiation

TREATMENT Patient positioning with external lasers





# TECHNICAL DATA

| Laser color (typical wavelength) | red (638 nm), green (520 nm), blue (450 nm)  |
|----------------------------------|--|
| Laser class                      | 2  |
| Laser adjustment                 | Remote controlled  |
| Line width up to 4 m distance    | < 0.5 mm (blue), < 1 mm (red, green)   |
| Line length at 3 m distance      | 3 m  |
| Positioning accuracy             | ± 0.1 mm   |
| Projection precision             | $\pm$ 0.5 mm at a projection distance of 4 m   |
| Travel range                     | 700 mm   |
| Travel speed                     | up to 200 mm/s   |
| Power supply                     | 100 240 V AC   |
| Bridge mounting                  | Width (customized) 2594–5000 mm (102.1″–196.9″)<br>Height (customized) 2300–2800 mm (96.6″–110.2″) |
| Dimensions                       | Depending of mounting version, please refer our data sheets  |
| Scope of delivery                | Laser system, remote control, Wilke phantom, cable set   |

For further technical details and more information regarding our DORADO and DORADOnova systems please refer to the corresponding data sheets.



CE





LAP DORADOnova, LAP DORADO and CARINAnav are trademarks of LAP GmbH Laser Applikationen. Further designations of products or services may be trademarks of LAP GmbH or other organizations; their use by third parties may infringe the rights of the respective owners.

LAP of America, LLC

#### LAP GmbH Laser Applikationen

Zeppelinstrasse 23 21337 Lueneburg Germany Phone +49 4131 9511-95 Fax +49 4131 9511-96 Email info@lap-laser.com

#### www.lap-laser.com

#### LA

161 Commerce Rd., Suite 3 Boynton Beach, FL 33426 USA Phone +1 561 416-9250 Fax +1 561 416-9263 Email america@lap-laser.com

#### LAP GmbH

#### Laser Applikationen Представительство в Москве

1, Казачий переулок 7 119017 Москва Российская Федерация Тел. +7 495 7304043 Факс +7 495 7304044 Email info-russia.hc@lap-laser.com

### LAP Laser Applications

 Asia Pacific Pte. Ltd.

 750A Chai Chee Road

 #07-07 Viva Business Park

 Singapore 469001

 Phone
 +65 6536 9990

 Fax
 +65 6533 6697

 Email
 info-asia.hc@lap-laser.com

## WILKE PHANTOM THE PHANTOM SERVES TO CHECK ...

- whether the laser lines run parallel to each axis
- whether the laser lines are precisely aligned with the isocenter of the CT
- whether the laser plane is coplanar with the image field of the CT

#### Quick and simple set up Easy to use, transport and store



#### LAP Laser Applications China Co. Ltd.

East Unit , 4F Building # 10 LuJiaZui Software Park No. 61 Lane 91 EShan Road Shanghai 200127 China Phone +86 21 5047-8881 Fax +86 21 5047-8887 Email info-cn.hc@lap-laser.com

